#### **PRODUCT INFORMATION**

**Description** 12-24V LED Work Light with Flood Beam

Pattern

 Height
 193.80 mm / 7.63 in

 Width
 157.23 mm / 6.19 in

 Depth
 65.28 mm / 2.57 in

Shape Round

Outer Lens Material Polycarbonate

Outer Lens Color Clear

Housing Material Polycarbonate

Housing Color Black

**Mounting Hardware** (x1) 3/8-16 x 1.5" Mounting Bolt

Description

Mounting Type Universal Pedestal Mount

Minimum Operating -40 °C / -40 °F

**Temperature** 

**Maximum Operating**  $65 \, ^{\circ}\text{C} \, / \, 149 \, ^{\circ}\text{F}$ 

**Temperature** 

**Connector or Wiring** Integrated 2-Pin Deutsch Weather-Proof

Socket (DT04-2P)

Mating Connector 2-Pin Deutsch Weather-Proof Plug

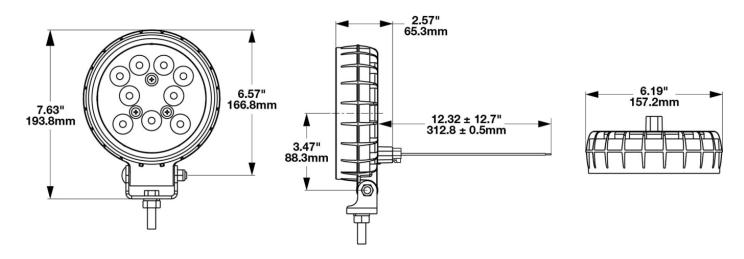
(DT06-2S)

Product Weight 1.52 lbs / 0.69 kgs Shipping Weight 1.40 lbs / 0.64 kgs





#### **PRODUCT DIMENSIONS**



#### **ELECTRICAL SPECIFICATIONS**

Input Voltage 12-24V DC Operating Voltage 10-32V DC

**Transient Spike Protection** 330V Peak @ 1 HZ-100 Pulses

Red Wire Positive
Black Wire Negative
Current Draw 2A @ 12V DC
1A @ 24V DC

### **REGULATORY STANDARDS COMPLIANCE**



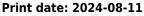






Buy America Standards CISPR 12
CISPR 22 Eco Friendly
IEC IP69K SAE J1113-13

Tested to ECE Reg. 10 (Radiated Emissions only)



#### PHOTOMETRIC SPECIFICATIONS

**Raw Lumen Output** 2,385 **Effective Lumen** 1,260

**Output** 

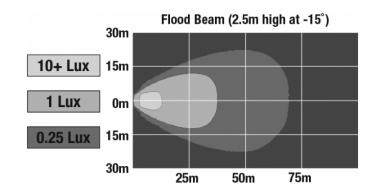
**Nominal LED Color** 

**Temperature** 

**Beam Pattern(s)** Forward Lighting - Flood

(Standard)

5000 K



#### **APPLICATIONS**





















#### **PRODUCT WARNINGS**

For California residents:

▲ WARNING: Cancer and reproductive harm - www.P65Warnings.ca.gov.

AVERTISSEMENT: Cancer et effet nocif sur la reproduction - www.P65Warnings.ca.gov.

#### **ACCESSORIES**



**Part Number** 8200011 Magnet Mount Kit for **XD Series Work Lights** 



**Part Number** 8200101 Stainless Steel Mounting Kit for Work Lights & Marine Lights



**Part Number** 8200491 Mounting Kit For Work Lights

#### **RELATED PRODUCTS**



**Part Number** 1501651 with Trapezoid Beam Pattern



**Part Number 1501661** 12-24V LED Work Light 12-24V LED Work Light with Spot Beam Pattern

